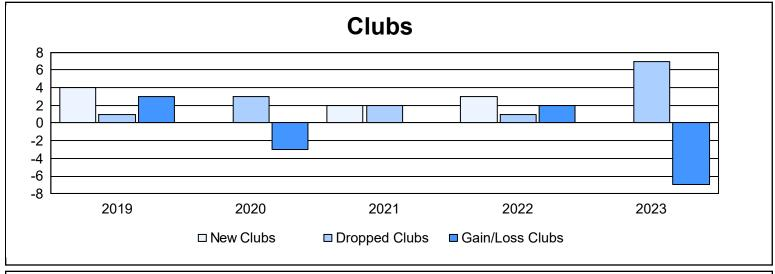
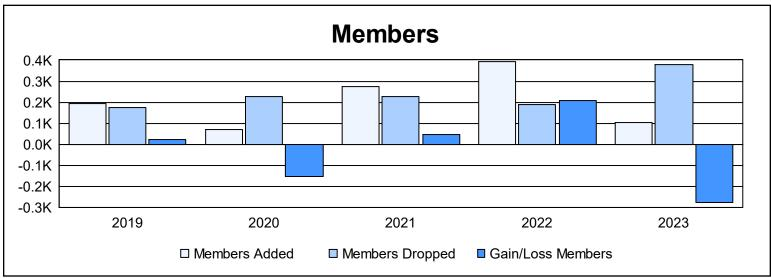
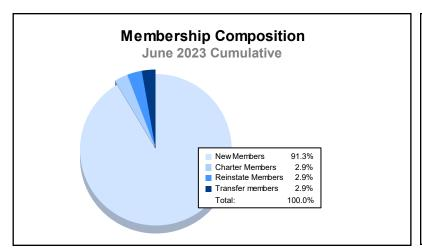
District F 2

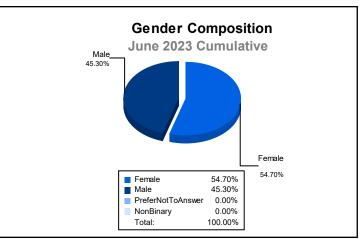
As of June 2023 Cumulative

Year	New Clubs	Dropped Clubs	Gain/ Loss Clubs	New Members	Charter Members	Reinstate Members	Transfer Members	Total Member Added	Total Members Dropped	Gain/ Loss Members
2018-2019	4	1	3	84	104	5	2	195	173	22
2019-2020	0	3	-3	52	0	15	5	72	227	-155
2020-2021	2	2	0	183	51	38	3	275	228	47
2021-2022	3	1	2	173	178	39	5	395	187	208
2022-2023	0	7	-7	94	3	3	3	103	379	-276
Average	2	3	-1	117	67	20	4	208	239	-31









MBR0065 Page 2 of 2 5/10/2024 0:27:21PM